January 2007 - Rev 15-Jan-07

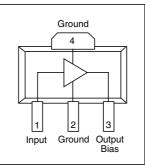
### Features

- 🗙 0.25 to 3.0 GHz Frequency Range
- 🗡 41 dBm Output IP3
- ✗ 2.1 dB Noise Figure
- 🗙 14.5 dB Gain
- 🗙 23.5 dBm P1dB
- ✗ SOT-89 SMT Package
- ✗ Single Power Supply
- ★ +3V to +5V Voltage Rail

### **Circuit Description**

The CMM6004-SC is a high dynamic range amplifier designed for applications operating within the 0.25 to 3.0 GHz frequency range. It is an ideal solution for transmit and receive functions where high linearity is required. The amplifier has the flexibility of being optimized for a number of wireless applications. The combination of low NF and high IP3 at the same bias point make it an ideal transmit or receive solution when used in applications including cellular and PCS (personal communications service) operating from 0.8 to 2.2 GHz; MMDS (multichannel multipoint distribution systems) operating from 2.2 to 2.7 GHz; and WLAN (wireless LAN) operating at 2.4 GHz. The CMM6004-SC is packaged in a low-cost, space efficient, surface mount SOT-89 package which provides excellent electrical stability and low thermal resistance. All devices are 100% RF and DC tested.

#### **XRoHS** Functional Block Diagram



## **Absolute Maximum Ratings**

Supply Voltage	+6.0 V
RF Input Power*	+20 dBm
Storage Temperature (Tstg)	-55 ℃ to +125 ℃
Junction Temperature	150 ℃
Operating Temperature	-40 °C to +85°C
Thermal Resistance	52 °C/W

Operation of this device above any of these parameters may cause damage. \*Operation with more than 10 dBm of input power may cause 2 dB degradation in OIP3 performance.

#### **Typical Parameters**

Parameter		Typical		Units
Frequency Range	900	1900	2400	MHz
Gain	16.5	14.5	13.6	dB
Input Return Loss	-18	-15	-15	dB
Output Return Loss	-14	-10	-12	dB
Output IP3	+41.5	+41.0	+41.0	dBm
Output P1dB	23.8	23.5	23.0	dBm
Noise Figure	1.8	2.2	2.3	dB

1. Typical values reflect performance in recommended application circuit.

### **Electrical Characteristics (T=25°C)**

Unless otherwise specified, the following specifications are guaranteed at room temperature in a Mimix fixture.

Parameter	Condition	Min	Тур	Max	Units
Frequency Range		0.25		3.0	GHz
Gain	Externally matched	13.5	14.5		dB
Input Return Loss	Externally matched		-10		dB
Output IP3		+38	+41		dBm
Noise Figure			2.1		dB
Output P1dB			23		dBm
<b>Operating Current Range</b>		120	150	180	mA
Supply Voltage			5.0		V

Notes:

1.T = 25°C, Vdd = 5.0, Frequency = 800 MHz, 50 Ohm system

2. OIP3 measured with two tones at output power of 5 dBm/tone separated by 10 MHz.

#### Mimix Broadband, Inc., 10795 Rockley Rd., Houston, Texas 77099 Tel: 281.988.4600 Fax: 281.988.4615 mimixbroadband.com

Page 1 of 10

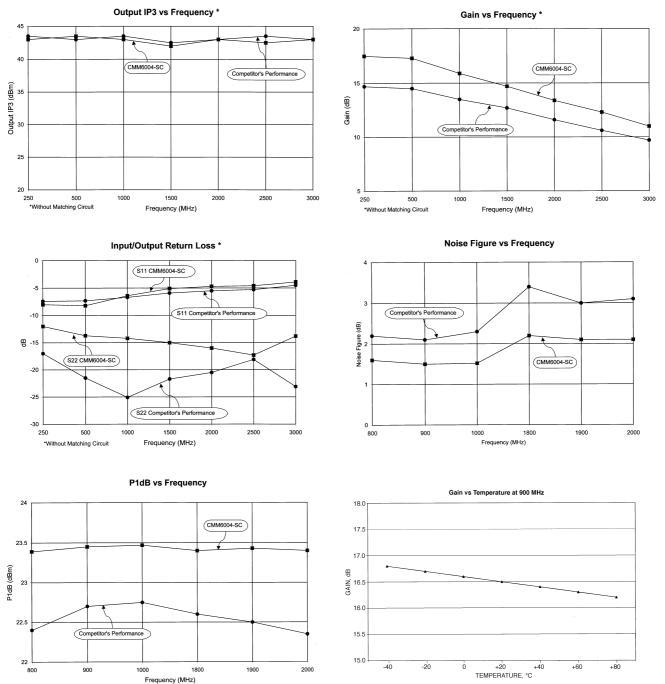


January 2007 - Rev 15-Jan-07



### CMM6004-SC XRoHS

# **Typical Performance**



#### Mimix Broadband, Inc., 10795 Rockley Rd., Houston, Texas 77099 Tel: 281.988.4600 Fax: 281.988.4615 mimixbroadband.com

Page 2 of 10

January 2007 - Rev 15-Jan-07



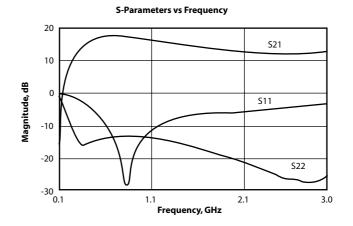
**CMM6004-SC** 

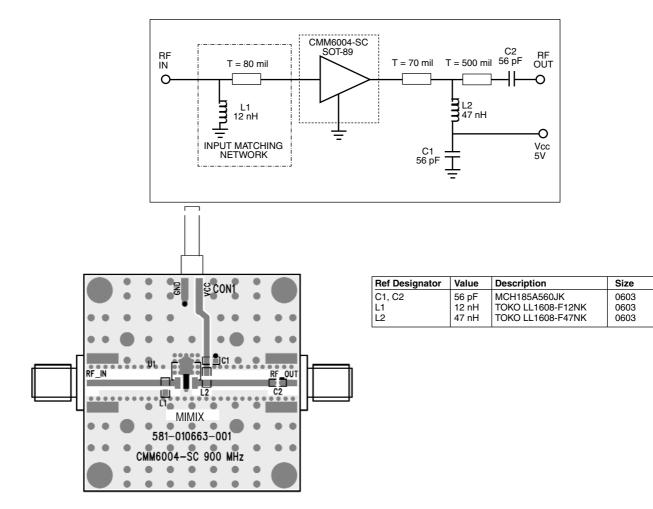
**XRoHS** 

# **Application Circuit - 900 MHz**

Typical Performance (50 Ohm System)

	5V	3.3V
Frequency	900 MHz	900 MHz
Gain	16.5 dB	16.2 dB
Input Return Loss	-18.0 dB	-19.0 dB
Output Return Loss	-14.0 dB	-16.0 dB
OIP3	41.0 dBm	38.0 dBm
Noise Figure	1.8 dB	1.8 dB
Drain Current	ld = 173 mA	ld = 173 mA
P1dB	23.8 dBm	18.5 dBm





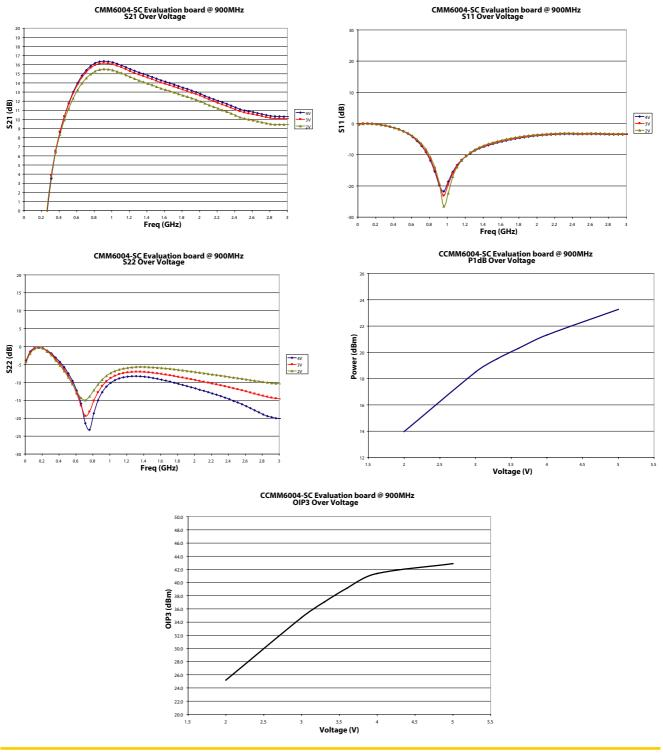
Mimix Broadband, Inc., 10795 Rockley Rd., Houston, Texas 77099 Tel: 281.988.4600 Fax: 281.988.4615 mimixbroadband.com Page 3 of 10

January 2007 - Rev 15-Jan-07



## CMM6004-SC XRoHS

# Typical Performance Over Voltage



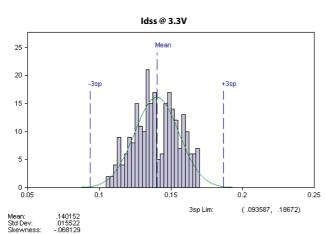
Mimix Broadband, Inc., 10795 Rockley Rd., Houston, Texas 77099 Tel: 281.988.4600 Fax: 281.988.4615 mimixbroadband.com Page 4 of 10

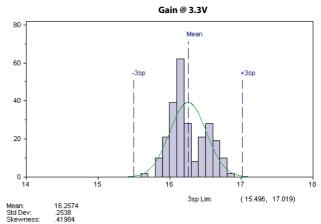
January 2007 - Rev 15-Jan-07

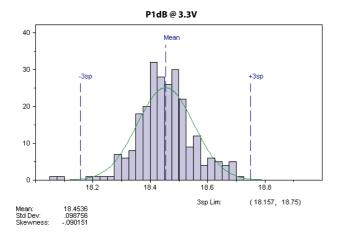


## CMM6004-SC **XRoHS**

# **Distribution Charts @ 3.3V**

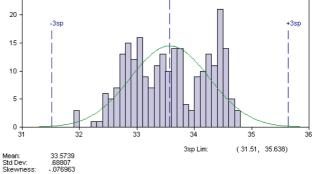








OIP3 @ 3.3V



Note: Sample size is 250 samples taken from 3 different wafer lots.

Mimix Broadband, Inc., 10795 Rockley Rd., Houston, Texas 77099 Tel: 281.988.4600 Fax: 281.988.4615 mimixbroadband.com

25

Page 5 of 10

January 2007 - Rev 15-Jan-07

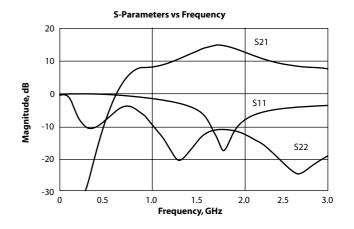


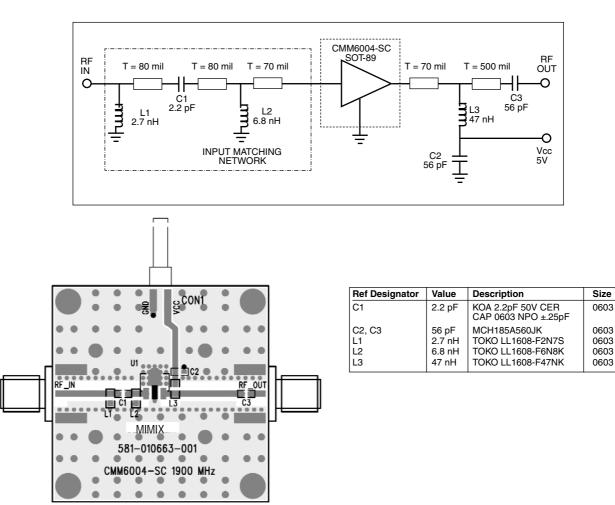
## CMM6004-SC XRoHS

## **Application Circuit - 1900 MHz**

Typical Performance (50 Ohm System)

Frequency	1900 MHz
Gain	14.5 dB
Input Return Loss	-15 dB
Output Return Loss	-10 dB
OIP3	41.0 dBm
Noise Figure	2.2 dB
Bias	Vds = 5V, ld = 174 mA
P1dB	23.5 dBm





Mimix Broadband, Inc., 10795 Rockley Rd., Houston, Texas 77099 Tel: 281.988.4600 Fax: 281.988.4615 mimixbroadband.com Page 6 of 10

January 2007 - Rev 15-Jan-07

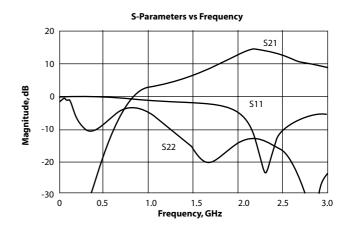


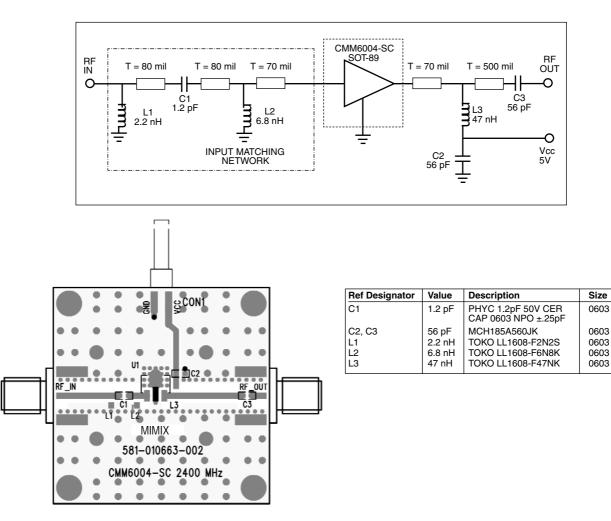
## CMM6004-SC XRoHS

# **Application Circuit - 2400 MHz**

Typical Performance (50 Ohm System)

Frequency Gain Input Return Loss Output Return Loss OIP3 Noise Figure Bias	2400 MHz 13.6 dB -15 dB -12 dB 41.0 dBm 2.3 dB Vds = 5V Id = 175 mA
Bias	Vds = 5V, Id = 175 mA
P1dB	23.0 dBm





Mimix Broadband, Inc., 10795 Rockley Rd., Houston, Texas 77099 Tel: 281.988.4600 Fax: 281.988.4615 mimixbroadband.com Page 7 of 10

January 2007 - Rev 15-Jan-07



# CMM6004-SC XRoHS

# **Typical Scattering Parameters**

(Vds = +5V, Ids = 150 mA, T = 22°C, unmatched device in a 50 ohm system)

Frequency		s <sub>11</sub>		S <sub>21</sub>		s <sub>12</sub>		S <sub>22</sub>	
(MHz)	(Mag)	(Ang)	(Mag)	(Ang)	(Mag)	(Ang)	(Mag)	(Ang)	
300	0.337	-47.270	7.379	157.500	0.066	-3.397	0.067	-164.10	
400	0.349	-58.240	7.259	151.400	0.066	-6.123	0.064	-173.50	
500	0.363	-68.990	7.127	145.300	0.066	-8.429	0.062	-179.70	
600	0.379	-79.290	6.986	139.300	0.066	-10.740	0.060	-173.90	
700	0.396	-89.000	6.829	133.300	0.065	-12.900	0.059	-169.10	
800	0.413	-98.120	6.666	127.400	0.065	-14.990	0.057	-165.00	
900	0.430	-106.700	6.502	121.600	0.065	-16.990	0.055	-161.60	
1000	0.447	-114.700	6.330	115.900	0.065	-18.970	0.053	-158.60	
1100	0.467	-122.400	6.162	110.300	0.065	-20.840	0.052	-155.50	
1200	0.475	-129.600	5.991	104.900	0.065	-22.900	0.049	-152.50	
1300	0.490	-136.500	5.820	99.610	0.065	-24.660	0.047	-150.10	
1400	0.502	-143.100	5.655	94.400	0.065	-26.510	0.046	-147.00	
1500	0.513	-149.400	5.494	89.350	0.064	-28.490	0.044	-144.30	
1600	0.524	-155.500	5.339	84.370	0.064	-30.130	0.042	-141.50	
1700	0.534	-161.400	5.189	79.490	0.064	-32.120	0.041	-138.80	
1800	0.543	-167.100	5.045	74.690	0.064	-34.010	0.040	-136.00	
1900	0.551	-172.60	4.906	69.960	0.064	-35.800	0.039	-133.00	
2000	0.559	-178.000	4.775	65.320	0.064	-37.620	0.038	-130.00	
2100	0.565	176.800	4.647	60.730	0.064	-39.550	0.037	-127.20	
2200	0.571	171.500	4.523	56.180	0.064	-41.370	0.037	-124.10	
2300	0.577	166.400	4.402	51.720	0.064	-43.200	0.036	-119.80	
2400	0.582	161.400	4.289	47.320	0.064	-45.090	0.035	-116.00	
2500	0.588	156.500	4.183	42.960	0.064	-46.900	0.036	-111.50	
2600	0.539	151.600	4.081	38.610	0.065	-48.790	0.035	-106.20	
2700	0.597	146.800	3.983	34.330	0.065	-50.760	0.035	-101.30	
2800	0.600	142.000	3.886	30.050	0.065	-52.670	0.036	-95.96	
2900	0.605	137.200	3.795	25.810	0.065	-54.540	0.037	-90.92	
3000	0.608	132.500	3.706	21.620	0.065	-56.660	0.038	-85.54	

S-Parameter Data Files are available online at www.mimixbroadband.com.

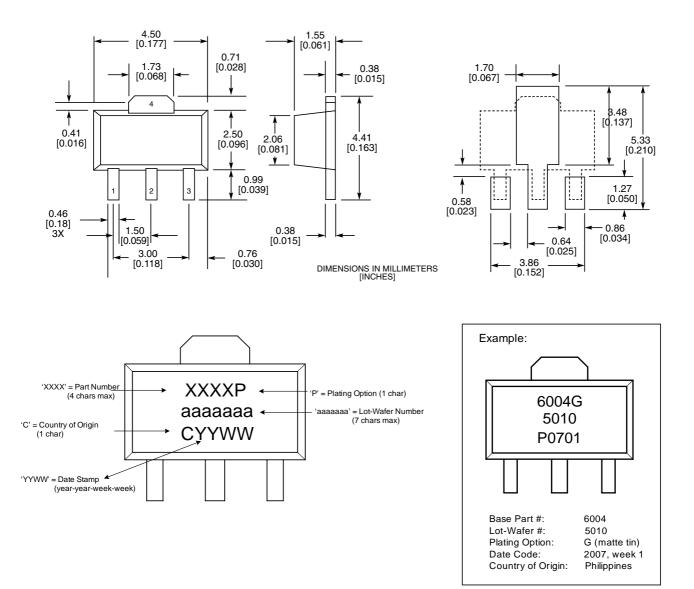
Mimix Broadband, Inc., 10795 Rockley Rd., Houston, Texas 77099 Tel: 281.988.4600 Fax: 281.988.4615 mimixbroadband.com

January 2007 - Rev 15-Jan-07



# CMM6004-SC XRoHS

# **Physical Dimensions**



January 2007 - Rev 15-Jan-07



## CMM6004-SC XRoHS

# Handling and Assembly Information

**CAUTION!** - Mimix Broadband MMIC Products contain gallium arsenide (GaAs) which can be hazardous to the human body and the environment. For safety, observe the following procedures:

- Do not ingest.
- Do not alter the form of this product into a gas, powder, or liquid through burning, crushing, or chemical processing as these by-products are dangerous to the human body if inhaled, ingested, or swallowed.
- Observe government laws and company regulations when discarding this product. This product must be discarded in accordance with methods specified by applicable hazardous waste procedures.

**Life Support Policy** - Mimix Broadband's products are not authorized for use as critical components in life support devices or systems without the express written approval of the President and General Counsel of Mimix Broadband. As used herein: (1) Life support devices or systems are devices or systems which, (a) are intended for surgical implant into the body, or (b) support or sustain life, and whose failure to perform when properly used in accordance with instructions for use provided in the labeling, can be reasonably expected to result in a significant injury to the user. (2) A critical component is any component of a life support device or system, or to affect its safety or effectiveness.

**Package Attachment** - This packaged product from Mimix Broadband is provided as a rugged surface mount package compatible with high volume solder installation. Care should be taken not to apply heavy pressure to the top or base material to avoid package damage. Vacuum tools or other suitable pick and place equipment may be used to pick and place this part. Care should be taken to ensure that there are no voids or gaps in the solder connection so that good RF, DC and ground connections are maintained. Voids or gaps can eventually lead not only to RF performance degradation, but reduced reliability and life of the product due to thermal stress.

**Mimix Lead-Free RoHS Compliant Program -** Mimix has an active program in place to meet customer and governmental requirements for eliminating lead (Pb) and other environmentally hazardous materials from our products. All Mimix RoHS compliant components are form, fit and functional replacements for their non-RoHS equivalents. Lead plating of our RoHS compliant parts is 100% matt tin (Sn) over copper alloy and is backwards compatible with current standard SnPb low-temperature reflow processes as well as higher temperature (260°C reflow) "Pb Free" processes.

# **Ordering Information**

The CMM6004-SC is available in a surface-mount SOT-89 package and devices are available in tape and reel.

Part Number for Ordering	Description
CMM6004-SC-0G00	Matte Tin finished RoHS compliant SOT-89 surface-mount power package in
	bulk quantity
CMM6004-SC-0G0T	Matte Tin finished RoHS compliant SOT-89 surface-mount power package in tape and reel
PB-CMM6004-SC-00A0	Evaluation Board with SMA connectors for CMM6004-SC matched at 900 MHz
PB-CMM6004-SC-00B0	Evaluation Board with SMA connectors for CMM6004-SC matched at 1900 MHz
PB-CMM6004-SC-00C0	Evaluation Board with SMA connectors for CMM6004-SC matched at 2400 MHz

We also offer the plastic package with SnPb (Tin-Lead) or NiPdAu plating. Please contact your regional sales manager for more information regarding different plating types.

Mimix Broadband, Inc., 10795 Rockley Rd., Houston, Texas 77099 Tel: 281.988.4600 Fax: 281.988.4615 mimixbroadband.com Page 10 of 10